

# FTC Classic

# Monthly Report 11 2024

www.ftc-capital.com

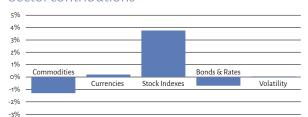
Performance*	ISIN	NAV	11 2024	YTD	12 Months	5 Years	10 Years	Download
FTC Futures Fund Classic B EUR	LU0082076828	14.72	2.08%	-11.43%	-12.90%	-7.19%	-20.95%	Fund Fact Sheet
FTC Futures Fund Classic B USD	LU0550775927	9.08	2.02%	-9.38%	-10.72%	4.37%	1.45%	Fund Fact Sheet
FTC Futures Fund Classic C EUR	LU0888918488	17.28	2.25%	-9.58%	-10.88%	4.47%	-0.49%	Fund Fact Sheet

Performance commentary: The dominant topic in November was the presidential election in the US and its (expected) consequences. In addition, the Fed cut interest rates by the expected 25 basis points and there were hardly any surprises in terms of economic data. In the EU, where no interest rate decision was pending, the figures remained rather weak.

European stock indices were correspondingly subdued, with results ranging from -1.6% (CAC) to 2.9% (DAX). The Nikkei and Hang Seng closed in the red, while the US indices rose significantly. The Dow Jones, which is closely linked to the industrial sec-

tor, was the strongest performer with a plus of 7.5 percent. Prices of US Treasury futures initially continued their decline from the previous month, but rose in the second half of the month and closed with a small gain. The German Bund future rose more significantly by more than two percent. The dollar remained strong immediately after the US election, but corrected noticeably in the last few trading days. In the commodities segment, coffee was the most conspicuous market with a price jump of almost 30%. The fund mainly benefited from the continued US equity rally. The other segments delivered a small loss overall.

#### Sector contributions



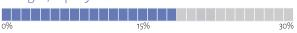
Net contributions to the monthly performance per market segment

#### Margin allocation



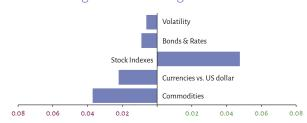
Shares of the individual sectors in the total of all initial margins.

### Margin/Equity-Ratio at month end



Data source: FTC database

## Positioning in the trading classes



Net margin (long or short as a ratio of fund assets) per trading class

#### Daily returns vs. benchmark



Daily returns of the FTC Futures Fund Classic (B Euro) in the reporting period. Indicative values for bank holidays

FTC Futures Fund Classic may invest substantial parts in derivative instruments as defined in § 73 InvFG 2011 as well as in term deposits or deposits with a maximum term of 12 months as defined by § 72 InvFG 2011. FTC Futures Fund Classic is subject to increased volatility due to the composition of its portfolio or the portfolio management techniques being used.

Warning for FTC Futures Fund Classic (USD share class): The USD share class is denominated in USD. The return may increase or drop due to fluctuations of currencies.

<sup>\*</sup> Each investment is subject to risk. Fund prices may rise or fall. Please read additional legal information on page two.



11 2024

Legal Disclaimer: This is a marketing communication. The contents of this documentation are intended solely for reasons of not-binding information and shall neither be interpreted as an offer nor as a solicitation to buy or sell or a recommendation in favour of any financial instruments. FTC Futures Fund Classic is an alternative investment fund (AIF) according to EU Directive 2011/61/EU ("AIFM Directive"). It may be marketed in Austria and Luxembourg to professional clients and retail customers. The published offering memorandum and the key investor document (KID) can be obtained with FTC Capital GmbH (Alternative Investment Fund Manager)

Information for the U.S.A.: FTC Futures Fund Classic not intended for distribution in the United States. It does not therefore address U.S. persons according to Rule 902 Regulation S, Securities Act 1933 (particularly those with American nationality or persons residing permanently in the U.S.).

Warning notice and risk: Each investment is subject to a risk. Fund prices may rise or fall. Performance data refer to the past. Past performance is no reliable indicator for future results. Performance figures are based on the net performance of FTC Futures Fund Classic; The computer system used by FTC uses specific strategies that are based on the reliability and accuracy of analytical models. Should these models (or the underlying assumptions) prove incorrect, the performance may not meet the expectations, which can result in substantial losses for the fund and thus for the investor.

Imprint: FTC Capital GmbH, Seidlgasse 36/3, A-1030 Vienna; further information according to the Austrian Media Act: <a href="https://www.ftc.at/impressum/">https://www.ftc.at/impressum/</a>